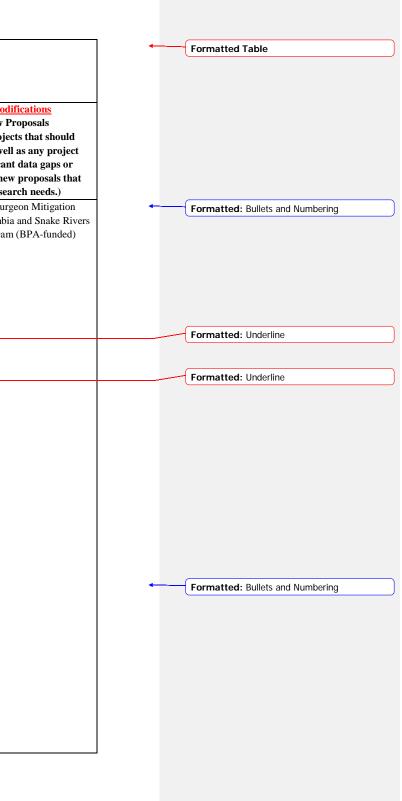
Bonneville, The Dalles, and John Day Reservoir (Zone 6) White Sturgeon Management Units

# Map Placeholder

The following pages are an analysis of ongoing monitoring programs, by reservoir, an evaluation of the quality of the information, and an evaluation of what would be needed to improve the monitoring. Evaluations shown in this document are drawn from the work completed by the Columbia River Fish and Wildlife Authority through direct participation of the fish co-managers, FCRP action agencies, Public Utilities, and others.


This evaluation was especially influenced by the participation of the Oregon Department of Fish and Wildlife, Washington Department of Fish and Game, and the Columbia River Inter-Tribal Fish Commission.

			Current Monitoring			Unaddressed <del>m</del> Monitor	ing <u>/Research</u> ]	<mark>Nn</mark> eeds and <mark>De</mark> lata <mark>Gg</mark> aps		
Management Unit	Management Question/ Primary Indicator	Biological/ Management Objective	Priority Monitoring Needs	Data Quality Standards (precision and accuracy)	Current Monitoring (performance measure and protocol (study designs and statistical analyses)	List of Current Projects	Monitoring <u>/Research</u> Needs and /Data Gaps	Data Quality Standards (precision and accuracy)	Proposed Monitoring (performance measure and protocol (study designs and statistical analyses)	List of Current Projects with Modif Continued/Modified and/or New Pr (Included in this column are project continue to be implemented as well modifications to address significant research needs. Also listed are new would address data gaps and resear
Bonneville	Adult Abundance	5 kg/ha	Adult Abundance	• 95% CI	•Adult abundance is estimated every three years (Sampling for white sturgeon is divided into three periods. During Period 1, gill nets are used to capture white sturgeon; during Periods 2 and 3, baited setlines are used to capture fish. Sampling effort is distributed equally through the reservoir and all reservoir sections are sampled during each period. Overall adult abundance (fish in the 70-109 cm FL size class) is estimated using a Schnabel population estimator. The length-frequency distribution of the setline catch is used to apportion the Schnabel population estimate by 1 cm increments within the 70-109 cm FL size class. The Schnabel estimate is then expanded to estimate abundance of the remaining size groups based on the	Project 19860500 – White Sturgeon Mitigation and Restoration in the Columbia and Snake Rivers Upstream from Bonneville Dam (BPA- funded)	<ul> <li>Quantify the loss of adult white sturgeon to illegal harvest.</li> <li>Characterize population dynamics and carrying capacity</li> <li>Determine level of mortality associated with catch- and-release fisheries.</li> <li>Pollutant and contaminant affects on survival.</li> <li>Quantify direct hydrosystem mortality caused by specific operational events.</li> <li>Evaluate the loss of the historic prey base on survival.</li> <li>Evaluate the affects of commercial navigation activities, including channel maintenance and commercial navigation on survival.</li> </ul>			Project 19860500 – White Sturge and Restoration in the Columbia Upstream from Bonneville Dam



#### Page 3 Bonneville, The Dalles, and John Day Viable White Sturgeon Population (VWSP) MONITORING ANALYSIS

			Current Monitoring				Unaddressed <del>m<u>M</u>onitor</del>	ing <u>/Research</u> ]	<mark>Nac</mark> eds and <mark>De</mark> ata <mark>Gg</mark> aps		
Management Unit	Management Question/ Primary Indicator	Biological/ Management Objective	Priority Monitoring Needs	Data Quality Standards (precision and accuracy)	Current Monitoring (performance measure and protocol (study designs and statistical analyses)	List of Current Projects	Monitoring <u>/Research</u> Needs and /Data Gaps	Data Quality Standards (precision and accuracy)	Proposed Monitoring (performance measure and protocol (study designs and statistical analyses)	List of Current Projects with Modif Continued/Modified and/or New Pr (Included in this column are project continue to be implemented as well modifications to address significant research needs. Also listed are new would address data gaps and resear	
					relative frequency of these size classesin the total setline catch and after adjusting for size specific differences in gear vulnerability. This method precludes the estimation of 95% confidence intervals for these groups.)						
Bonneville	Adult Productivity	Harvest - 21% fish 42-60" (sport) and 25% fish 45-60" (commercial)	<ul> <li>Year- class</li> <li>Harvest</li> </ul>	•	<ul> <li>Year-class (length-frequency distribution) estimated every three years (Study design and statistical analyses for length-frequency distribution described in the Adult Abundance and Species Diversity sections)</li> <li>Harvest monitored annually (Angling effort (i.e., angler hours) is estimated by counting anglers within representative index areas and expanding those counts to the entire reservoir using an established relationship derived from previous aerial counts of anglers within and outside established index areas. Counts area</li> </ul>	Project 19860500 – White Sturgeon Mitigation and Restoration in the Columbia and Snake Rivers Upstream from Bonneville Dam (BPA- funded)	<ul> <li>Improve precision/accuracy of aging</li> <li>Determine level of mortality associated with catch- and-release fisheries.</li> <li>Evaluate the affects of upstream conservation aquaculture programs.</li> <li>Quantify the loss of adult white sturgeon to illegal harvest.</li> <li>Pollutant and contaminant affects on reproduction.</li> <li>The affects of habitat fragmentation and corresponding loss of access to ocean environments and nutrients on reproductive potential.</li> <li>The effects of shifting hydrographs and thermographs influenced by impounding and climate change.</li> </ul>	•		Project 19860500 – White Sturge and Restoration in the Columbia Upstream from Bonneville Dam	



#### Page 4 Bonneville, The Dalles, and John Day Viable White Sturgeon Population (VWSP) MONITORING ANALYSIS

VERSION= May 18, 2010

					Current Monitoring		Unaddressed <mark>mM</mark> onitoring <u>/Research N</u> needs and <mark>Dd</mark> ata <mark>Gg</mark> aps					
Management Unit	Management Question/ Primary Indicator	Biological/ Management Objective	Priority Monitoring Needs	Data Quality Standards (precision and accuracy)	Current Monitoring (performance measure and protocol (study designs and statistical analyses)	List of Current Projects	Monitoring <u>/Research</u> Needs and /Data Gaps	Data Quality Standards (precision and accuracy)	Proposed Monitoring (performance measure and protocol (study designs and statistical analyses)	List of Current Projects with Modif Continued/Modified and/or New Pr (Included in this column are project continue to be implemented as well modifications to address significant research needs. Also listed are new would address data gaps and resear		
					made of al bank anglers and sport fishing boats within an index area. Average number of anglers is determined from angler interviews. Angling effort within index areas is counted once a day between 1000 and 1300 hours. The portion of the day's total angling effort was calculated from average daily angling effort distributions derived from prior year's data when systematic counts were made throughout the day. Harvest estimates are calculated by multiplying observed catch per hour for boat anglers within a reservoir subsection by total estimated effort (i.e., hours) for boat anglers in that subsection. Harvest estimates are derived for bank and boat anglers, reservoir subsection, and weekend/weekday							

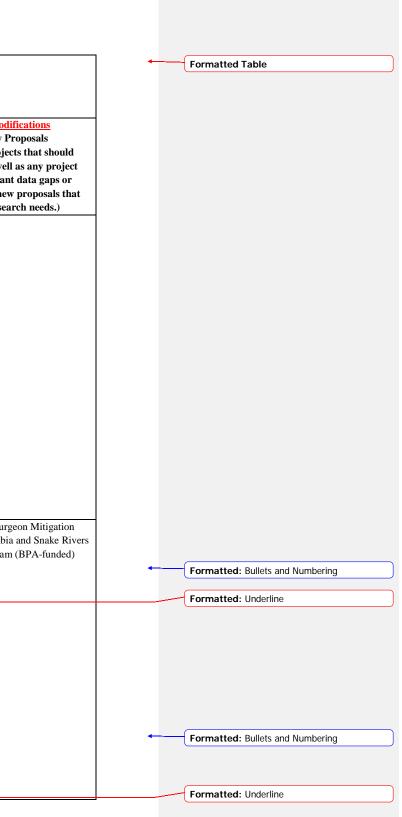
#### Formatted Table

### o<mark>difications</mark> 7 Proposals

opects that should opects that should well as any project ant data gaps or new proposals that search needs.)


#### Page 5 Bonneville, The Dalles, and John Day Viable White Sturgeon Population (VWSP) MONITORING ANALYSIS

					Current Monitoring		Unaddressed <mark>mM</mark> onitor			
Management Unit	Management Question/ Primary Indicator	Biological/ Management Objective	Priority Monitoring Needs	Data Quality Standards (precision and accuracy)	Current Monitoring (performance measure and protocol (study designs and statistical analyses)	List of Current Projects	Monitoring <u>/Research</u> Needs <u>and</u> /Data Gaps	Data Quality Standards (precision and accuracy)	Proposed Monitoring (performance measure and protocol (study designs and statistical analyses)	List of Current Projects with Modif Continued/Modified and/or New Pr (Included in this column are project continue to be implemented as well modifications to address significant research needs. Also listed are new would address data gaps and resear
					each week. To estimate the number of fish harvested in the tribal commercial fishery, pounds of white sturgeon is converted, from receiving tickets, to numbers of fish by dividing the total poundage by an average fish weight obtained during random biological sampling of tribal commercial landings. Landings by reservoir are estimated from the catch area reported on fish receiving tickets.)					
Bonneville	Juvenile Productivity		<ul> <li>Age-0 Abunda nce</li> <li>Year - class</li> </ul>	•	Annual age-0     sampling at specific     index sites     (Age-0 white     sturgeon are sampled     in the fall using     gillnets at     predetermined sites.     Nets are set overnight     at the same site     during a week-long     period and fish on the     bottom for a 24-hour     period. Each     overnight set is     considered a single     unit of effort. All     captured fish are     measured to the     nearest 1mm FL and	Project 19860500 – White Sturgeon Mitigation and Restoration in the Columbia and Snake Rivers Upstream from Bonneville Dam (BPA- funded)	<ul> <li>Improve precision/accuracy of aging</li> <li>Evaluate the affects of upstream conservation aquaculture programs,</li> <li>Identify critical habitats used by early life stages and effects of environmental variables on year class strength.</li> <li>Assess the impacts of predation on early life history stages by sympatric fishes.</li> <li>The effects of shifting hydrographs and thermographs influenced by impounding and climate change,</li> </ul>	•	•	Project 19860500 – White Sturge and Restoration in the Columbia Upstream from Bonneville Dam



#### Page 6 Bonneville, The Dalles, and John Day Viable White Sturgeon Population (VWSP) MONITORING ANALYSIS

			Current Monitoring Unaddressed <u>mM</u> onitoring <u>/Research Nn</u> eeds and <u>Dd</u> ata <u>G</u> ga				<mark>N</mark> æeeds and <mark>De</mark> lata <mark>Gg</mark> aps			
Management Unit	Management Question/ Primary Indicator	Biological/ Management Objective	Priority Monitoring Needs	Data Quality Standards (precision and accuracy)	Current Monitoring (performance measure and protocol (study designs and statistical analyses)	List of Current Projects	Monitoring <u>/Research</u> Needs <u>and</u> /Data Gaps	Data Quality Standards (precision and accuracy)	Proposed Monitoring (performance measure and protocol (study designs and statistical analyses)	List of Current Projects with Modi Continued/Modified and/or New Pr (Included in this column are project continue to be implemented as well modifications to address significant research needs. Also listed are new would address data gaps and resear
					<ul> <li>examined for marks. Proportion of positive efforts_<del>and</del>_CPUE_ and length frequency of gill net catch are estimated.)</li> <li>Year-class (length- frequency distribution) estimated every three years (Study design and statistical analyses for length-frequency distribution described in the Adult Abundance and Species Diversity sections)</li> </ul>		<ul> <li>Pollutant and contaminant affects on survival of early life history stages.</li> <li>The effects of shifting hydrographs and thermographs influenced by impounding and climate change.</li> <li>Evaluate the affects of flow and flow variability on survival of early life history stages.</li> </ul>			
Bonneville	Spatial Distribution		<ul> <li>Adult distribu tion</li> <li>Age -0 distribu tion</li> </ul>	•	<ul> <li>Annual age-0 sampling at specific index sites (Study design and statistical analyses described in the Juvenile Productivity section)</li> <li>Every three years, assess annual growth, length-weight relationships, relative weight, overall population abundance as well as abundance by specific size classes (Study design and statistical analyses described in Adult Abundance and Juvenile Productivity</li> </ul>	Project 19860500 – White <u>Sturgeon Mitigation and</u> <u>Restoration in the</u> <u>Columbia and Snake</u> <u>Rivers Upstream from</u> <u>Bonneville Dam (BPA-funded)</u>	<ul> <li>Identify critical habitats used by early life stages and effects of environmental variables on year class strength.</li> <li>Understand seasonal and diel habitat use by various life stages of white sturgeon.</li> <li>The effects of shifting hydrographs and thermographs influenced by impounding and climate change.</li> </ul>			Project 19860500 – White Sturg and Restoration in the Columbia Upstream from Bonneville Dam



#### Page 7 Bonneville, The Dalles, and John Day Viable White Sturgeon Population (VWSP) MONITORING ANALYSIS

VERSION= May 18, 2010

					Current Monitoring		Unaddressed <mark>mM</mark> onitor	Unaddressed <mark>##M</mark> onitoring <u>/Research N</u> #eeds and <mark>De</mark> ata <u>G</u> gaps			
Management Unit	Management Question/ Primary Indicator	Biological/ Management Objective	Priority Monitoring Needs	Data Quality Standards (precision and accuracy)	Current Monitoring (performance measure and protocol (study designs and statistical analyses) sections)	List of Current Projects	Monitoring <u>/Research</u> Needs and /Data Gaps	Data Quality Standards (precision and accuracy)	Proposed Monitoring (performance measure and protocol (study designs and statistical analyses)	List of Current Projects with Modifi Continued/Modified and/or New Pro (Included in this column are project continue to be implemented as well a modifications to address significant research needs. Also listed are new would address data gaps and research	
Bonneville	Species Diversity	•	<ul> <li>Age</li> <li>Growth</li> <li>Length-weight</li> <li>Relative weight</li> <li>Genetics</li> <li>S</li> </ul>	•	<ul> <li>sections)</li> <li>Every three years, assess annual growth, length-weight relationships, and relative weight (Age of captured fish is estimated from cross-sections of pectoral spines. Up to 30 fish from each 20 cm length interval are aged. Cross sections are aged two times by each of the two readers, with one of the readers being assigned the role of primary reader. When an age assigned to an individual fish is not consistent between readers, the primary reader will assign a final age to the fish.</li> </ul>	Genetic Stock Structure, Relative Productivity, and	<ul> <li>Improve precision/accuracy of aging</li> <li>Assess the nutritional value of current prey base.</li> <li>Evaluate the loss of the historic prey base on survival, condition and reproductive potential.</li> <li>Evaluate the affects of upstream conservation aquaculture programs.</li> </ul>	•	•	<ul> <li>Project 19860500 – White Sturge and Restoration in the Columbia a Upstream from Bonneville Dam (</li> <li>Project 200850400 – Genetic Stor Relative Productivity, and Migrat of White Sturgeon among Bonnev John Day, and McNary Reservoir Mid-Columbia River Region</li> </ul>	
					The relationship between white sturgeon fork length and age is described by the von Bertalanffy growth function. Parameters for the von Bertalanffy growth function are derived from the length and age data using nonlinear regression. Parameters for length-weight						



## difications

7 Proposals jects that should 7ell as any project ant data gaps or new proposals that search needs.)

rrgeon Mitigation bia and Snake Rivers am (BPA-funded) Stock Structure, gration (Gene Flow) nneville, The Dalles, voirs in the Lower

#### Page 8 Bonneville, The Dalles, and John Day Viable White Sturgeon Population (VWSP) MONITORING ANALYSIS

VERSION= May 18, 2010

					Current Monitoring		Unaddressed <mark>mM</mark> onitor	<mark>N</mark> needs and <mark>Dd</mark> ata <u>G</u> gaps		
Management Unit	Management Question/ Primary Indicator	Biological/ Management Objective	Priority Monitoring Needs	Data Quality Standards (precision and accuracy)	Current Monitoring (performance measure and protocol (study designs and statistical analyses)	List of Current Projects	Monitoring <u>/Research</u> Needs and /Data Gaps	Data Quality Standards (precision and accuracy)	Proposed Monitoring (performance measure and protocol (study designs and statistical analyses)	List of Current Projects with Modi Continued/Modified and/or New Pr (Included in this column are projec continue to be implemented as well modifications to address significant research needs. Also listed are new would address data gaps and resea
					<ul> <li>functions are derived using nonlinear regression. Relative weight is estimated based on existing standard weight equations. Analysis of variance and Tukey's pairwise comparison are used to test for significant differences in relative weights.)</li> <li>Evaluate population differentiation and gene flow.</li> <li>Determine relatedness and effective population size</li> <li>Characterize broodstock and degree of relatedness. (Assess reservoir specific genetic diversity. Up to 1000 juvenile white sturgeon will be sampled annually for a ten year period. Fish will be genotyped at 14 standardized uSAT loci. Population allele frequencies, mean heterozygosity, and private alleles among populations will be calculated. Pairwise genetic distances will be constructed. In addition, principle coordinates analysis will be performed using a standardized covariance matrix of</li> </ul>					

#### Formatted Table

odifications w Proposals jects that should well as any project cant data gaps or new proposals that search needs.)

#### Page 9 Bonneville, The Dalles, and John Day Viable White Sturgeon Population (VWSP) MONITORING ANALYSIS

VERSION= May 18, 2010

					Current Monitoring		Unaddressed <mark>mM</mark> onitor	<mark>Naceds and <mark>De</mark>ata <mark>Gg</mark>aps</mark>		
Management Unit	Management Question/ Primary Indicator	Biological/ Management Objective	Priority Monitoring Needs	Data Quality Standards (precision and accuracy)	Current Monitoring (performance measure and protocol (study designs and statistical analyses)	List of Current Projects	Monitoring <u>/Research</u> Needs <u>and</u> _/Data Gaps	Data Quality Standards (precision and accuracy)	Proposed Monitoring (performance measure and protocol (study designs and statistical analyses)	List of Current Projects with Modif Continued/Modified and/or New Pr (Included in this column are projec continue to be implemented as well modifications to address significant research needs. Also listed are new would address data gaps and research
					genetic distance. Partitioning of within- and among- components of total genetic variation will be analyzed. Population homogeneity, membership coefficients, or fractional membership in K inferred populations for each individual sample in each population will be determined as will levels of gene flow.)					
Hatchery X	% marked at release PNI		Marks Spawner surveys	100%	None	•	•	•	•	•





v Proposals ojects that should well as any project ant data gaps or new proposals that search needs.)